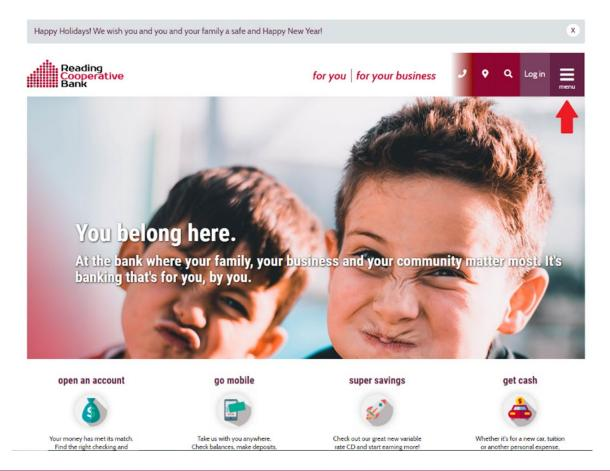
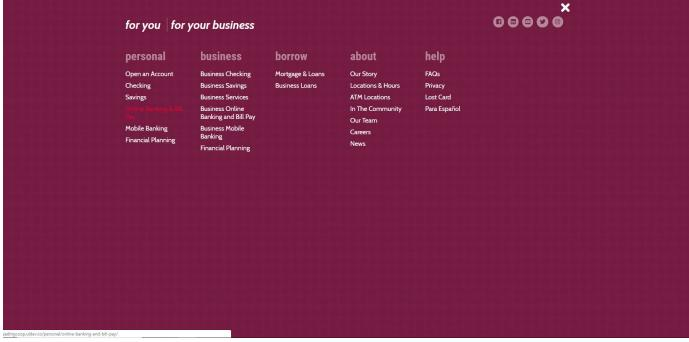
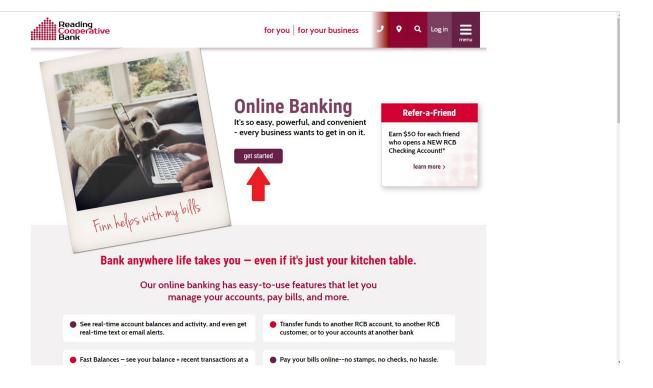
Online and Mobile Banking Enrollment Guide

1. Visit readingcoop.com using a web browser on your computer or mobile device. Then, in the upper right corner, please click the drop-down burger menu. Next, choose either Personal or Business Online Banking and Bill Pay to enroll.







2. Once you click "get started", please review and accept the E-Sign and Online Banking Disclosures.



Disclosure

The online and mobile banking agreement has been updated to include new features and transaction limits. Please click on the disclosures below to review and accept the new agreements before proceeding.



3. After that, you may complete the registration form.



Collapse Expand Registration нер
Required fields:
Social Security Number, First Name, Last Name, Birth Date, Account Number
Social Security Number
Account Number
First Name
Last Name
Email Address
Home Phone
Birth Date

Mother's Maiden Name		
City		
itate		
Select a state	~	
ZIP Code		
Cancel Submit		
Carica		

4. Once you have completed this step, you are ready to use online banking on any platform. If you would like to use our mobile app, please visit the Apple App Store or Google Play Store and search for **Reading** Cooperative Bank.

